An Extraction Study of Gallium and Indium from Chloride and Sulphate Media with Sec-Nonylphenoxy Acetic Acid in Kerosene

Xiuyan Vang*⁺

College of Chemistry, Jilin Normal University, Siping, Jilin 136000, P.R. CHINA

Fuhong Liu

Department of Bioengineering, Jilin Business and Technology College, Xi An Road No. 4728, Changchun, Jilin 130062, P.R. CHINA

Hanfeng Ye

Institute of Applied Ecology Chinese AAcademy of Science, Shenyang 110016, P.R. CHINA

Xiuying Zhang

Environmental Science, Henan Normal University, Xinxiang, Henan 453007, P.R. CHINA

ABSTRACT: The distribution of gallium(β) and indium (β) between hydrochloric or sulphuric acid solution with sec-nonylphenoxy acetic acid(CA-100) in kerosene has been investigated under various conditions. CA-100 is a new organocarboxylic extractant, which has been shown to be efficient for gallium(β) and indium(β) whereas germanium(χ), which was not extracted. The extraction system is studied as a function of initial pH, equilibration time, CA-100 concentration and aqueous ionic media(Cl and SO₄²⁻). Extraction mechanism is discussed on the basis of slopeanalysis method, constant molecular series method and saturation capacity method. It was found that sec-nonylphenoxy acetic acid was extracted into the organic phase by formation of the MA₃HA species from chloride media and in the form of MA₃ from sulphate media.(M=Ga and In) The equilibrium equations are proposed on the basis of the results that obtained.

KEY WORDS: Sec-nonylphenoxy acetic acid, Gallium(β), Indium(β), Solvent extraction.

INTRODUCTION

Currently, increasing interests in environmental protection, energy saving as well as process optimization

and continious progress in fundamental chemistry have produced an important development of new chemical

* To whom correspondence should be addressed.

⁺*E*-mail: wangxiuyan90@163.com

^{1021-9986/10/2/19 7/\$/2.70}

separation techniques. The need of more specific from both ecological and economic aspects has led to the development in the sythesis of new extractants. Gallium(β) and indium (β) are indispensable rare metals in manufacture of electronic products. Using of them in semi-conducting products as photovoltaic cells and computers has generated interest in finding an electronic process for their recovery. Due to the increasing demand from gallium(β) and indium (β) in electronic industry, the recovery of gallium(β) and indium (β) from different primary and secondary sources are of great importance. Solvent extraction is now widely accepted as a processs for the preconcentration and separation of gallium (β) and indium (β) from aqueous solutions in hydrometallurgical [1-4]. In recent years, several researchers have studied fundamental extraction behaviors and mutual extraction separation of gallium (β) and indium (β) with many kinds of extractants either from acidic or alkaline solutions [5,19]. These extractants include hydroxyquinoline derivatives, high molecular weight amines, organophosphorus compounds and carboxylic acids and so on. These researches have significantly enriched theory of solvent extraction and improved the selectivity and efficiency of extraction and separation process.

Bhattacharya B., et al. [7] studied the extraction equilibrium of gallium(β) with LIX 26 (alkyl substituted 8-hydroxyquinoline) in n-decanol as a moderator and kerosene as diluent. It was reported that extracted species is in the GaL₃ form.

H₃thba(Tris(2-hydroxybenzyl)amine) is a tripod quadridentate ligand having one tertiary amine-N and three phenolate-O donor atoms. Recently, Ramunas J. M., et al. [8] studied complexation equilibria between H₃thba and Ga³⁺, In³⁺and Fe³⁺. It was found that H₃thba can form stable Ga(thba) and Fe(thba) complexes in ethanolic solution but that In(thba) cannot be formed because of its low stability. Because of synthesis of H₃thba requires many complicated steps, *Hirayama N. et al.* [9] investigated selective extraction of gallium from aluminum and indium using more easier synthesis of H₃tdmba(tris(2-hydroxy-3,5-dimethylbenzyl)amine) and H₃tcmba(tris(5-chloro-2-hydro-xy-3-methylbenzyl) amine) as extractants. It was concluded that extractive separation of Ga³⁺ from Al ³⁺and In³⁺ in H₃tcmba system can be performed easier than in H₃tdmba. And the extractability was increased with the increase of ligand acidity.

They also evaluated that the extracted Ga^{3+} species was in the form of trigonal bipyramidal $Ga(tdmba)(H_2O)$ in H₃tdmba using chloroform as extraction solvent.

Acidic organophosphorous compounds are among the most promising extractants known for extraction of gallium and indium. *Zeng Dongming et al.* successfully separated indium and iron from smelting residue by technique of low acid leaching and solvent extraction with P204 [10]. Many researchers investigated multistage countercurrent extraction of indium from simulation experiments with D2EHPA (di-2-ethyl-hexylphosphoric acid) in sulfuric acidic solutions by different diluents [11-13]. Nearly complete separation of indium and gallium accomplished by a two-stage extraction. Other investigations reported on extraction of gallium [14] and indium [15] with PC-88A(2-ethylhexyl phosphonic acid mono-2-ethylhexyl ester).

Extractants of carboxylic acid type, although not as widely used as their organo- phosphorus counterparts, have found some application in the hydrometallurgical processing of metals. For example, they have been employed in the separation of gallium and indium by supported liquid membranes containing 2-bromodecanoic acid as carrier [16], the extraction of zirconium and hafnium with versatic acid 10 [17], the extraction of rare earths and yttrium with high molecular weight carboxylic acids [18].

CA-100 as a new reagent for the extraction of rare metals has been studied in our laboratory [5, 19]. Studies indicate that CA-100 has several advantages including stable composition, low solubility in aqueous phase, non-toxic, high extraction efficiency. The purpose of this paper is to investigate the difference of extraction behavior and extraction mechanisms of gallium(β) and indium (β) from chloride and sulphate media using CA-100 as an extractant.

EXPERIMENTAL SECTION *Apparatus*

A digital pH meter model pHs–3C with combined electrode was used for pH measurements. A model 722 spectrophotometer was used for the spectrophotometric determination of gallium and indium. HZ–8201K constant-temperature shaker was used for keeping temperature constant.

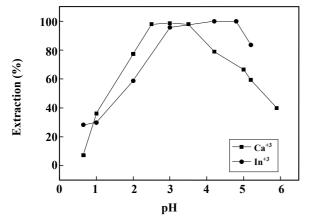


Fig. 1: Effect of initial pH on percentage extraction of gallium(β) and indium(β) from chloride media (Ga³⁺: 7.80×10⁻⁴mol·L⁻¹, In³⁺: 2.90×10⁻⁴mol·L⁻¹, CA-100: 4.60×10⁻² mol·L⁻¹).

Materials

CA-100 was supplied by Shanghai Institute of Organic Chemistry. CA-100 was washed alternatively with 1:1 HCl and distilled water until no chlorides were observed. By two phase potentiometric titration with 0.1 mol·L⁻¹ NaOH, the concentration of CA-100 was found to be 1.60 mol·L⁻¹. All other concentrations of CA-100 were prepared by appropriate dilutions of the standardized stock solutions with kerosene.

The stock hydrochloric solutions of gallium(β) and indium (β) were prepared by dissolving Ga₂O₃ and In₂O₃ in 1:4 HCl, respectatively. The stock sulphuric solution of gallium(β) was prepared by dissolving Ga₂O₃ in 9 mol·L⁻¹ H₂SO₄ and the stock sulphuric solution of indium (β) was prepared by dissolving In₂(SO₄)₃ in distilled water at pH=2. All other concentrations of gallium(β) and indium (β) were prepared by appropriate dilutions of the standardized stock solutions. All other chemiacals used were of analytical grade.

Procedure and method

All distribution equibria studies were carried out at 288 ± 2 K with aqueous to organic phase ratio of 1:1. The ionic strength of aqueous phase was kept constant at 0.2 mol·L⁻¹ using NH₄Cl. An aliquot of 5 mL of extractant in kerosene was equilibrated with same volume of aqueous gallium(β) and indium(β) solution in a 50 mL separating funnel. After the phase separation the pH of

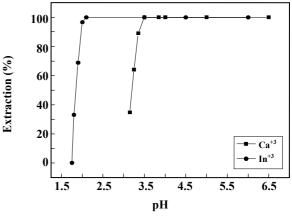


Fig. 2: Effect of initial pH on percentage extraction of gallium(β) and indium(β) from sulphate media(1.60×10^{-4} mol·L⁻¹ Ga³⁺ was extracted with 1.00×10^{-2} mol·L⁻¹ CA-100 in kerosene; 1.61×10^{-4} mol·L⁻¹ In³⁺ was extracted with 3.83×10^{-2} mol·L⁻¹ CA-100 in kerosene from sulphate media).

aqueous phase was measured with pH meter. The concentrations of gallium and indium in aqueous phase were determined spectrophotometrically with 4 - (2-pyridylazo)-resorcinol (PAR) at 505 and 510 nm. The concentrations of gallium and indium in organic phase were obtained by mass balance.

RESULTS AND DISCUSSION Effect of initial pH

The effect of initial pH on the percentage extraction of gallium(β) and indium(β) by CA-100 in kerosene from chloride and sulphate media were ascertained (keeping other patameters constant). As shown in Figs. 1 and 2, in general, with the pH values rising, the percentage extraction of gallium(β) and indium(β) in both media increased. The extraction of gallium(β) was quantitative in the pH range 2.50-3.50 and that of $indium(\beta)$ in the pH range 4.20-4.80 with CA-100 from chloride media. In contrast, gallium(β) and indium(β) were quantitatively extracted with CA-100 from sulphate media in the wide pH range 3.50-6.50 and 2.10-6.00, respectively(Fig.2.). In this part, we also studied the effect of initial pH on extraction percentage of germanium(χ) with CA-100 in kerosene from chloride and sulphate media, it was found that $germanium(\chi)$ was not extracted in the pH range 0.65-6.50. So gallium(β) and indium(β) may easily separate from germanium(γ) according to initial pH.

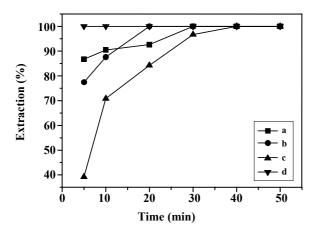


Fig.3. Effect of time on percentage extraction of gallium(β) and indium(β). (a: 7.80×10⁻⁴mol·L⁻¹ Ga³⁺ was extracted with 3.04×10⁻²mol·L⁻¹ CA-100 at pH 3.00 from chloride media in kerosene; b: 2.90×10⁻⁴mol·L⁻¹ In³⁺ was extracted with 0.46×10⁻² mol·L⁻¹ CA-100 at pH 4.800 from chloride media in kerosene; c: 1.60×10⁻⁴mol·L⁻¹ Ga³⁺ was extracted with 1.00×10⁻²mol·L⁻¹ CA-100 at pH 3.50 from sulphate media in kerosene; d: 1.61×10⁻⁴mol·L⁻¹ In³⁺ was extracted with 3.83×10⁻²mol·L⁻¹ CA-100 at pH 3.50 from sulphate media in kerosene).

Variation in extraction time (keeping other parameters constant) showed that quantitative extraction need 30min for gallium(β) and 20min for indium(β) from chloride media and 40min for gallium(β) and 5min for indium(β) from sulphate media. And prolonged extraction had no adverse effect (Fig. 3).

Effect of CA-100 concentration

Gallium(β) and indium(β) were extracted with various concentration of CA-100 at appropriate initial pH values(Figs. 4 and 5). As is expected, the percentage extraction of gallium(β) and indium(β) from both media increased with the increasing of the CA-100 concentration. The extraction of gallium(β) and indium(β) were quantitatively extracted with 3.07×10^{-3} mol·L⁻¹ and 1.53×10⁻³ mol·L⁻¹ CA-100 respectively from chloride media. And it indicates that $gallium(\beta)$ and $indium(\beta)$ were quantitatively extracted when concentration of CA-100 was over 40 and 50 times than that of gallium(β) and indium(β) respectively. Whereas, from sulphate media the extraction of gallium(β) and indium(β) were quantitative with 1.00×10^{-2} mol·L⁻¹ and 3.83×10^{-2} mol·L⁻¹ CA-100 which was 60 and 20 times than concentration of gallium(β) and indium(β) respectively.

Effect of aqueous ionic media

Various tests were carried out in order to determine the influence of the aqueous ionic media on the extraction of gallium(β) and indium(β) by CA-100 (keeping other parameters constant). As seen in Table 1., the effects of Cl⁻ on percentage extraction of gallium(β) and indium(β) indicate that the extraction of these two elements have almost no change when Cl⁻ concentration increase in a large wide range, so we proposed that Cl⁻ can't take part in extraction reaction from chloride media. However, percentage extraction of gallium(β) and indium(β) greatly decreased with increasing of the log[SO₄²⁻] values. This indicates that SO₄²⁻ took part in the extraction reaction.

Proposed extraction mechanism

The distribution coefficient for gallium and indium from chloride and sulphate media is defined as

$$\mathbf{D} = [\mathbf{M}]_{(\text{org})} / [\mathbf{M}]_{(\text{aq})}$$
(1)

org: the concentration of M in the organic phase under equilibrium conditions

aq: the concention of M in the aqueous phase under equilibrium conditions

The stoichiometries of the complexes of metal ions extracted by CA-100 in kerosene from chloride media were investigated by the slope-analysis method(Figs. 6,7). It was observed that the plot of logD vs. pH values is linear with slope 2.7 for gallium(β) and 2.9 for indium(β), confirming that three protons were released during a cation exchang reaction. The plot of logD-3pH against log[HA] is linear with slope is 3.7 for gallium(β) and 3.8 for indium(β), confirming that four extractant moleculars take part in the reaction. And Cl⁻ doesn't take part in the reaction according to Table 1. Hence the probable extracted species of gallium(β) and indium(β) with CA-100 in kerosene from chloride solution is MA₃HA and the extraction reaction can be expressed as follows:

$$M_{aq}^{+3} + 4HA_{org} = MA_3HA_{org} + 3H_{aq}^+$$
(2)

The compositions of extracted species from sulphate media were evaluated by logD against pH (Fig.8.), logD against log[HA](Fig.9.) and also logD against log[SO₄²⁻] (Fig.10.). The slopes were, respectively, 3.1, 3.01 and -0.94 for gallium(β), close to 3, 3, -1; 2.9, 3.3, and -0.91

	<i>u u i</i>	•	0 00		<i>,</i>
Log[Cl ⁻]	-0.6990	-0.7956	-0.9208	-1.0969	-1.3979
Е, %	36.10	36.06	36.12	36.08	36.11
	pH 1.00	$Ga^{3+}:7.80 \times 10^{-4} mol \cdot L^{-1}$	CA-100: 4.60×10 ⁻²	mol·L ⁻¹	
Log[Cl ⁻]	-0.6990	-0.7956	-0.9208	-1.0969	-1.3979
E, %	30.00	30.01	30.05	30.02	30.00
	pH 1.00	In ³⁺ :2.90×10 ⁻⁴ mol·L ⁻¹	CA-100: 4.60×10 ⁻² r	nol·L ⁻¹	
Log[SO42-]	-0.6990	-0.7956	-0.9208	-1.0969	-1.3979
E, %	18.31	20.81	26.77	39.76	50.00
	рН 3.25	Ga ³⁺ :1.60×10 ⁻⁴ mol·L ⁻¹	CA-100: 1.00×10 ⁻² mol·L ⁻¹		
Log[SO42-]	-0.6990	-0.7956	-0.9208	-1.0969	-1.3979
Е, %	20.11	22.68	30.08	35.63	51.56
	pH	In ³⁺ :1.610×10 ⁻⁴ mol·L ⁻¹	CA-100: 3.83×10 ⁻² m	nol·L ⁻¹	•

Table 1: Effect of aqueous ionic media on percentage extraction of gallium(β) and indium(β).

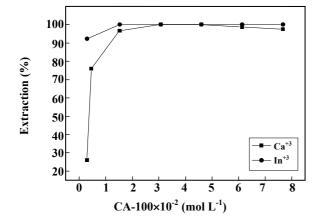


Fig. 4: Effect of CA-100 concentration on percentage extraction of gallium(β) and indium(β) from chloride media (Ga³⁺: 7.80×10⁻⁴ mol·L⁻¹, pH 3.00; In³⁺: 2.90×10⁻⁴ mol·L⁻¹, pH 4.80).

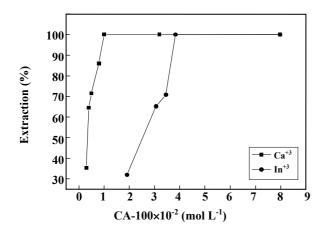


Fig. 5: Effect of CA-100 concentration on percentage extraction of gallium(β) and indium(β) from sulphate media (Ga³⁺: 1.60×10⁻⁴ mol·L⁻¹, pH 3.50; In³⁺: 1.61×10⁻⁴ mol·L⁻¹, pH 4.50).

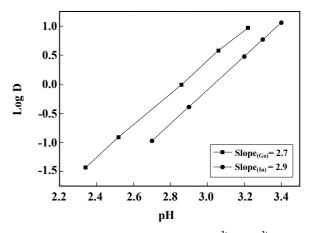


Fig. 6: Relationship between logD and pH of Ga^{3+} and In^{3+} extracted with CA-100 in kerosene from chloride media (D: the distribution coefficient for gallium or indium, following the same).

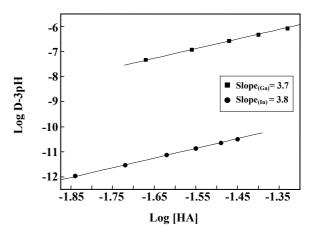


Fig. 7: Relationship between logD-3pH and log[HA] of Ga^{3+} and In^{3+} extracted with CA-100 in kerosene from chloride media.

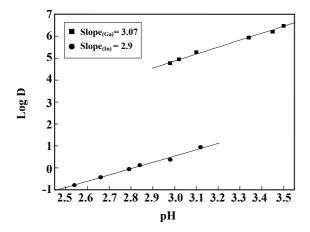


Fig. 8: Relationship between logD and pH of Ga^{3+} and In^{3+} extracted with CA-100 in kerosene from sulphate media.

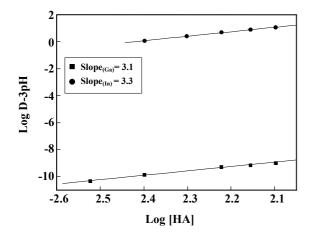


Fig. 9: Relationship between logD-3pH and log[HA] of Ga^{3+} and In^{3+} extracted with CA-100 in kerosene from sulphate media.

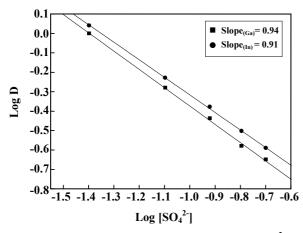


Fig. 10: Relationship between logD and log[SO4²⁻] of Ga^{3+} and In^{3+} extracted with CA-100 in kerosene from sulphate media.

for indium(β), close to 3, 3, -1. It confirmed that three protons were released during a cation exchang reaction and three extractant moleculars take part in the reaction, in the same time one SO₄²⁻ ion were released. The possible mechanism of extraction from sulphate media can be written as:

$$MSO_{4aq}^{+} + 3HA_{org} = MA_{3org} + SO_{4aq}^{2-} + 3H_{aq}^{+}$$
(3)
(M:Ga or In, HA:CA-100)

To further elucidate the mechanism of the solvent extraction systems, constant molecular series method and saturation capacity method were also used to determine extraction mechanism. The results of constant molecular series method show that at the maximum extraction capacity the molecular proportion of gallium(β) is 0.20 and that of $indium(\beta)$ is 0.21 from chloride media. And that is 0.27 for gallium(β) and 0.26 for indium(β) sulphate media. That is to say, the balanceable concentration ratio of CA-100 against metal equals 4 for chloride media and 3 for sulphate media. It also validates that extractant moleculars taking part in the reaction is 4 and 3 from chloride media and sulphate media respectively. And the results of saturation capacity method from chloride media and sulphate media proved that the ratio of the concentration of CA-100 to the concentration of gallium(β) is 3.32:1 and 3.40:1 and that of the concentration of CA-100 to the concentration of indium(β) is 3.14:1 and 3.22:1 respectively. All the data are close to 3 which indicate that the mole ratio of metal ions to complex is 3:1. The results agree well with that reported using slope-analysis method.

CONCLUSIONS

From the above results it is observed that gallium(β) and indium(β) is extracted with CA-100 in kerosene by a cation exchange mechanism. The extracted species in the organic phase is MA₃HA for chloride media and MA₃ for sulphate media. The behavior of gallium(β) and indium(β) with CA-100 in kerosene from both media are high efficient, for quantitative extraction pH range from chloride media was narrow and the selection was good. However, CA-100 is easily emusible from chloride media and it is preferred to extract and separate gallium(β) and indium(β) by CA-100 in kerosene from sulphate media.

Acknowledgements

The financial assistance to this project by the Found of Nature and Science of Henan Province(2000150035) is gratefully acknowleged.

Received : Feb. 16, 2008 ; Accepted : Aug. 2, 2009

REFERENCES

- Miller F., Carboxylic Acids as Metal Extractants, Talanta, 21, 685-703 (1974).
- [2] Preston J.S., Solvent Extraction of Metals by Carboxylic Acids, *Hydrometallurgy*, 14(2), p. 171 (1985).
- [3] Mihaylov I., Distin P.A., Gallium Solvent Extraction in Hydrometallurgy: an Overiew, *Hydrometallurgy*, 28(1), 13-27 (1992).
- [4] Paiva A.P., Recovery of Indium from Aqueous Solutions by Solvent Extraction, *Separation Sepa. Sci. Tech.*, **36**(7), p. 1395 (2001).
- [5] Zhang X.Y., Yin G.Y., Liquid-Liquid Extraction of Gallium(β) from Chloride Media with Carboxylic Acids in Kerosene, *Solvent Extr. Ion Exch.*, **20**(1), p. 115 (2001)
- [6] Hokura A., Noro J.J., Kusakabe S. et al., A Novel Synergism Found in the Extraction of In (β) Ion with TTA and TOPO in Carbon Tetrachloride. International Solvent Extraction Conference, ISEC'2002, Cape Town, South Africa, March. pp. 425-429 (2001).
- [7] Bhattacharya B., Mandal D.K., Mukherjee S., Liquid-Liquid Extraction of Gallium(β) with LIX26., *Sepa. Sci. Tech.*, **38**(6), p. 1417 (2003).
- [8] Ramunas J. M., Arthur E.M., Stephen A.K. et al., The Gallium(III) and Indium(III) Complexes of Tris(2-mercaptobenzyl)amine and Tris(2-hydroxybenzyl)amine, *Inorg. Chem.*, **37**(22), p. 5902 (1998).
- [9] Hirayama N., Horita Y., Oshima S. et al., Selective Extraction of Gallium from Aluminum and Indium Using Tripod Phenolic Ligands, *Talanta*, **53**, p. 857 (2001).
- [10] Zeng D.M., Hu A.P., Shu W.Y., Liu Y.N., Lei C.X., Study on the Method of Recovering and Separation Indium from Residue Containing Indium, *J. of Cental South University of Technology*, 9(2), p. 104 (2002).

- [11] Lee M.S., Ahn J.G., Lee E.C., Solvent Extraction Separation of Indium and Gallium from Sulphate Solutions Using D2EHPA., *Hydrometallurgy*, 63(1), 269-276 (2002).
- [12] Fleitlikh I., Pashkov G., Stoyanov E. et al., Extraction of Indium from Sulfuric Acid Solutions by Mixtures of Di-(2-Ethylhexyl) Phosphoric and Octanoic Acids, *Solvent Extr. Ion Exch.*, **20**(6), 765-777 (2002).
- [13] Fortes M.C.B., Martin A.H., Benedetto J.S., Indium Recovery from Acidic Aqueous Solutions by Solvent extraction with D2EHPA: a Statistical Approach to the Experimental Design, *Brazilian J.* of Chemical Engineering, **20**(2), 121-128 (2003).
- [14] Jeenet J., Purushottam D., Solvent Extraction Separation of Gallium(III) with 2-Ethylhexyl Phosphonic Acid Mono 2-Ethylhexyl Ester (PC-88A), *Hydrometallurgy*, 50(2), p. 117 (1998).
- [15] Inoue K., Yoshizuka K., Ohto K., Babasaki S., Effect of Chloride Ions on the Extraction of Indium with PC-88A from Sulfuric Acid, Solvent Extr, *Res. Development-Japan*, 8, p. 1 (2001).
- [16] Teramoto M., Kariya A., Yonehara T. et al., Separation of Gallium and Indium by Supported Liquid Membranes Containing 2-Bromodecanoic Acid as Carrier: Design of Supported Liquid Membrane Module Based on Batch Permeation Experiments, *Hydrometallurgy*, **33**(1-2), 1-15 (1993).
- [17] Lee H.Y., Kim S.G., Oh, J. K., S toichiometric Relation for Extraction of Zirconium and Hafnium from Acidic Chloride Solutions with Versatic Acid 10, *Hydrometallurgy*, **73**(1-2), 91-97 (2004).
- [18] Singh D.K., Singh H., Mathur J.N., Extraction of Rare Earths and Yttrium with High Molecular Weight Carboxylic Acids, *Hydrometallurgy*, 81(3-4), 174-181 (2006).
- [19] Zhang X.Y., Yin G.Y., Hu Z.G., Extraction and Separation of Gallium, Indium and Thallium with Several Carboxylic Acids from Chloride Media, *Talanta*, **59**(5), p. 905 (2003).